
80W HIGH POWER LED



ATTENTION: LED IS AN ELECTROSTATIC SENSITIVE DEVICE. HANDLE WITH PRECAUTION.

FEATURES

- Guaranteed minimum flux up to 8000lm for White at 2800mA
- Available in White (2,500K to 10,000K CCT)
- Maximum drive current up to 3200mA.
- Max junction temperature :120 °C
- No UV light
- Fast lit up response (less than 100nS).
- Electrically neutral thermal path
- Long lifetime of 50,000 hours.
- RoHS-compliant



TYPICAL APPLICATIONS

- Street Lamp to replace HPS and LPS lamps.
- Commercial lightings to replace Halogen and fluorescent lamps.
- Reading lights in Car, Bus, Aircraft and Trains.
- Exterior and interior decorative lightings for shops, restaurants, hotels, discos, pubs, etc
- Signage lighting.
- Landscape lightings like parks, bridges, buildings.
- Automotive headlamp

Copyrights © 2009 Novel Power Technologies Ltd. All rights reserved. The information in this document is subject to change without notice.

Flux Characteristics ($T_i = 25^{\circ}C$; $I_F = 2800 \text{mA}$)

Color	CCT Range (K)	Luminous Flux(lm)	Ordering Code	
White	5500~6500	8000~8800	NPT80W80005565	
Warm White	2700~3300	8000~8800	NPT80W80002733	

Note: NPT maintains a tolerance of +/- 4% on flux measurements.

Characteristics

Characteristics	Unit	Minimum	Typical	Maximum
Viewing Angle	degrees	155	160	165
DC forward current	mA			2800
DC pulse current (@ 1kHz, 10% duty cycle)	mA			3200
Reverse voltage	V			5
Reverse Leakage current @5V	uA			10
Forward Voltage @1050mA	V		34	36
LED Junction Temperature	°C			120
Suggested operating heat sink temperature	°C			85
Storage temperature	°C	-40		100
Electrostatic Discharge Threshold (HBM)	V			3000

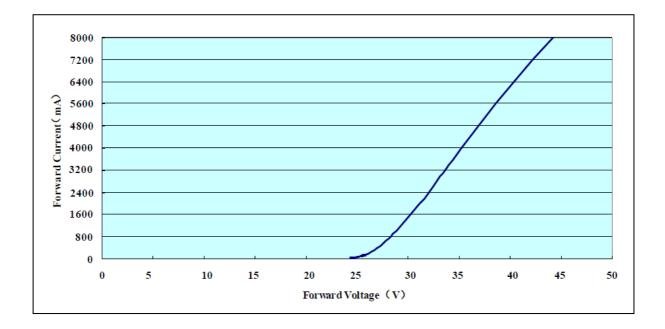
Note: NPT maintains a tolerance of +/- 0.1V on Forward Voltage measurements.

Copyrights © 2009 Novel Power Technologies Ltd. All rights reserved. The information in this document is subject to change without notice.

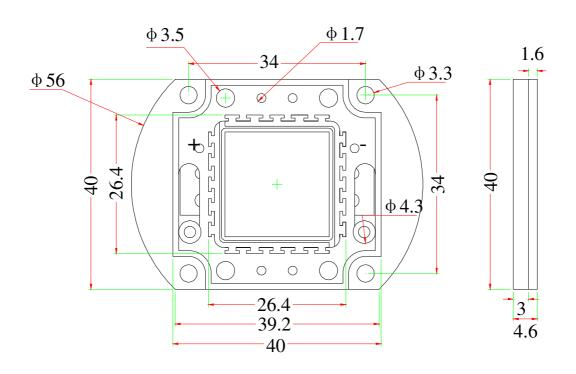
NPT LED

80W HIGH POWER LED

Electrical Characteristics (T_i = 25 °C)



Outline dimensions



Note:

- 1. All units in mm
- 2. Tolerance +/- 0.25mm

Copyrights © 2009 Novel Power Technologies Ltd. All rights reserved. The information in this document is subject to change without notice.